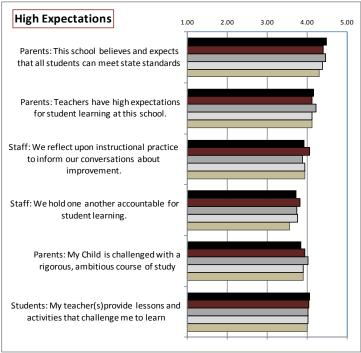
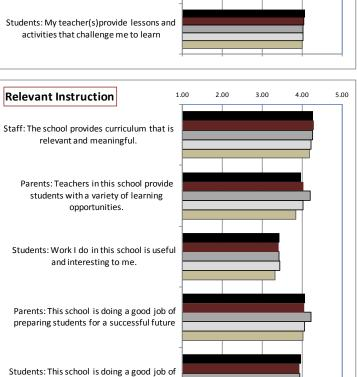
## Mercer Island: Fundamental 1 Personalized Learning Dashboard

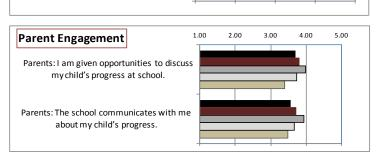
Site: Mercer Island

**MISSION:** Creating a more personalized learning environment that is responsive to students' strengths, needs, learning styles, interests, passions and affinities.

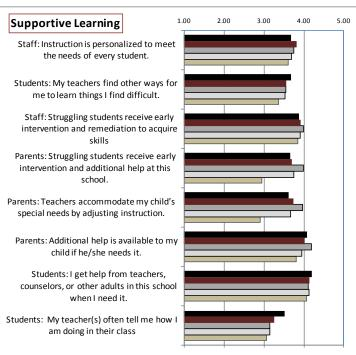


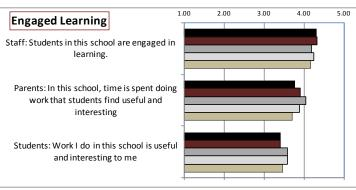


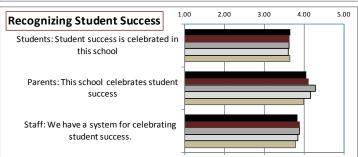


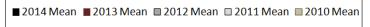


preparing me to succeed in my life.









	2014		2013		2012		2011		2010	
Survey	2014 Survey	N	2013 Survey	N	2012 Survey	N	2011 Survey	N	2010 Survey	N
EES-STAFF	4/7/2014	285	3/21/2013	275	4/1/2012	238	3/15/2011	296	4/16/2010	264
EES-PARENT	4/7/2014	573	3/15/2013	609	3/15/2012	771	3/1/2011	850	4/1/2010	778
EES-STUDENT	4/4/2014	1,885	3/21/2013	2,430	3/23/2012	2593	3/1/2011	2584	4/1/2010	2435

Better Data. Better Decisions. Better Schools



## **Mercer Island: 2020 Vision Essential Dashboard**



					Carrier States								
Mercer Island													
High Expectations	2010 Mean	2011 Mean	2012 Mean	2013 Mean	2014 Mean								
Students: My teacher(s)provide lessons and activities that challenge me to learn	4.01	4.02	4.03	4.03	4.07								
Parents: My Child is challenged with a rigorous, ambitious course of study	3.89	3.90	4.01	3.94	3.84								
Staff: We hold one another accountable for student learning.	3.56	3.76	3.74	3.81	3.73								
Staff: We reflect upon instructional practice to inform our conversations about improvement.	3.94	3.93	3.88	4.05	3.93								
Parents: Teachers have high expectations for student learning at this school.	4.13	4.13	4.22	4.12	4.17								
Parents: This school believes and expects that all students can meet state standards	4.30	4.37	4.46	4.40	4.49								
Engaged Learning	2010 Mean	2011 Mean	2012 Mean	2013 Mean	2014 Mean								
Students: Work I do in this school is useful and interesting to me	3.46	3.59	3.59	3.41	3.43								
Parents: In this school, time is spent doing work that students find useful and interesting	3.71	3.88	4.05	3.90	3.79								
Staff: Students in this school are engaged in learning.	4.17	4.25	4.20	4.32	4.32								
Supportive Learning	2010 Mean	2011 Mean	2012 Mean	2013 Mean	2014 Mean								
Students: My teacher(s) often tell me how I am doing in their class	3.07	3.15	3.15	3.27	3.51								
Students: I get help from teachers, counselors, or other adults in this school when I need it.	4.07	4.13	4.11	4.13	4.20								
Parents: Additional help is available to my child if he/she needs it.	3.80	3.94	4.19	4.03	4.08								
Parents: Teachers accommodate my child's special needs by adjusting instruction.	2.91	3.68	3.96	3.74	3.62								
Parents: Struggling students receive early intervention and additional help at this school.	2.94	3.75	3.99	3.70	3.66								
Staff: Struggling students receive early intervention and remediation to acquire skills	3.85	3.91	3.98	3.92	3.89								
Students: My teachers find other ways for me to learn things I find difficult.	3.37	3.53	3.55	3.55	3.67								
Staff: Instruction is personalized to meet the needs of every student.	3.60	3.69	3.75	3.82	3.69								
Recognizing Student Success	2010 Mean	2011 Mean	2012 Mean	2013 Mean	2014 Mean								
Staff: We have a system for celebrating student success.	3.78	3.84	3.89	3.90	3.83								
Parents: This school celebrates student success	3.99	4.17	4.28	4.11	4.04								
Students: Student success is celebrated in this school	3.64	3.60	3.63	3.63	3.64								
Parent Engagement	2010 Mean	2011 Mean	2012 Mean	2013 Mean	2014 Mean								
Parents: The school communicates with me about my child's progress.	3.49	3.66	3.93	3.73	3.57								
Parents: I am given opportunities to discuss my child's progress at school.	3.40	3.73	3.97	3.82	3.69								
Relevant Instruction/Learning	2010 Mean	2011 Mean	2012 Mean	2013 Mean	2014 Mean								
Students: This school is doing a good job of preparing me to succeed in my life.	3.83	3.91	3.93	3.93	3.96								
Parents: This school is doing a good job of preparing students for a successful future	4.02	4.05	4.22	4.05	4.06								
Students: Work I do in this school is useful and interesting to me.	3.32	3.44	3.41	3.41	3.43								
Parents: Teachers in this school provide students with a variety of learning opportunities.	3.85	4.02	4.21	4.03	3.96								
Staff: The school provides curriculum that is relevant and meaningful.	4.17	4.23	4.25	4.28	4.27								